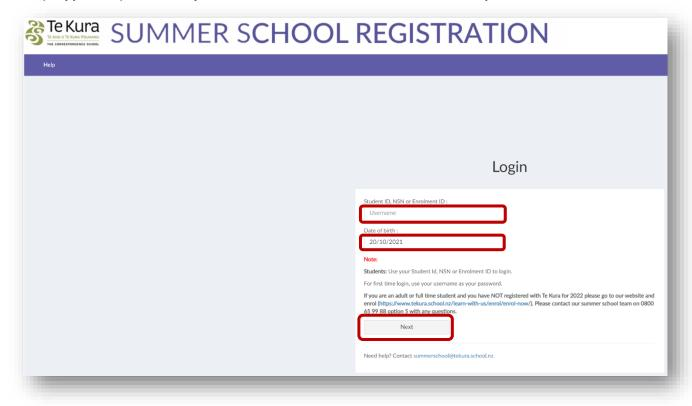


Summer School Registration Process

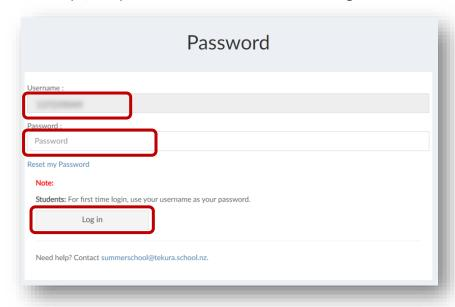
1. Enter your NSN or Te Kura ID (if applicable) and select your Date of Birth. Click on the 'Next' button to proceed



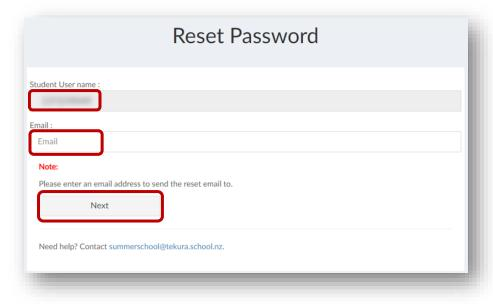
20.10.2021 Page 1|9

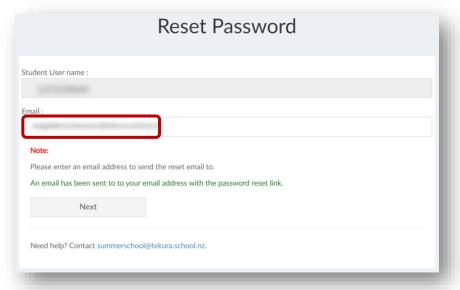


2. If you are logging for the 1st time, copy/paste Username (ID/NSN) as the Password and click on the 'Log in' button.




3. If you have logged in previously and you do not remember the Password, click on the 'Reset my Password' link and enter your email address.

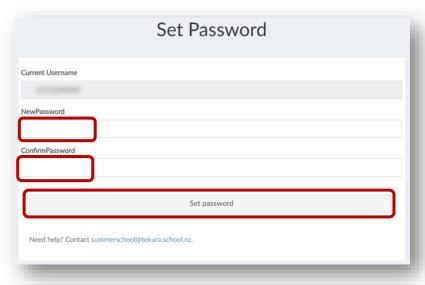


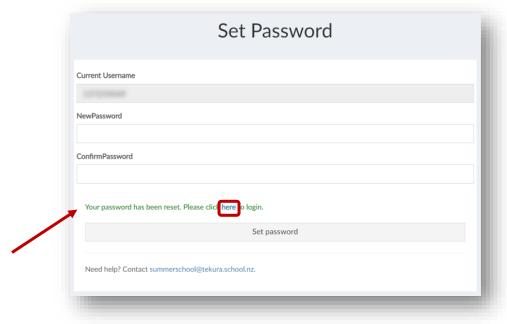


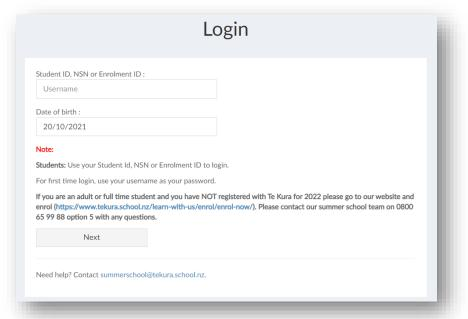


- 4. Verify your email, click on the 'Reset Password' link in the email, enter New Password 2ce, and click 'Set password' button
- 5. Click on the 'here' link in the 'Set Password' screen and log in once again with the new password





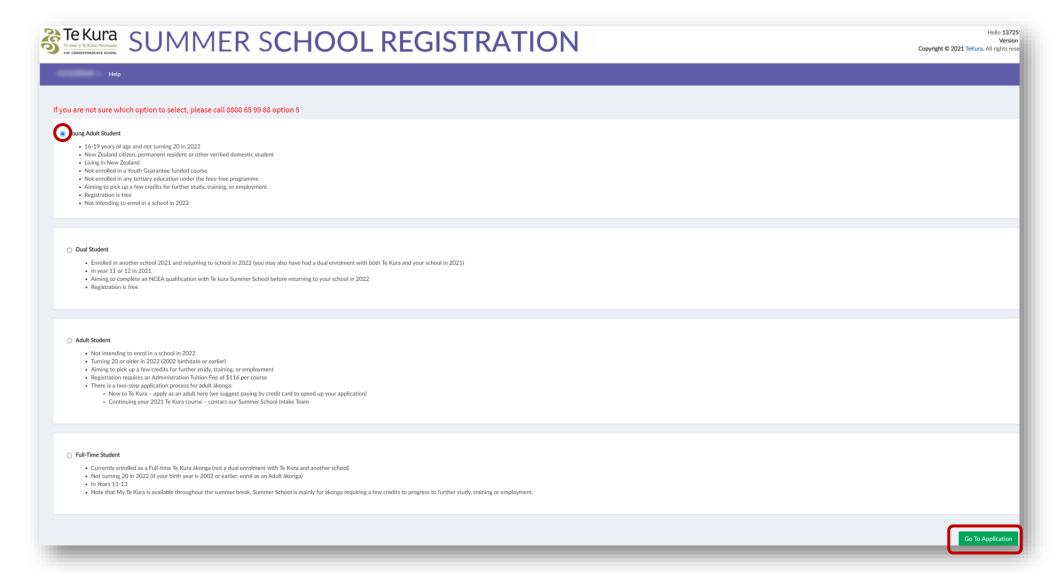






6. Select 'Offering Type' and click on the 'Go To Application' button.

If you are not sure which option to select, call the Summer School team on 0 800 65 99 88 option 5

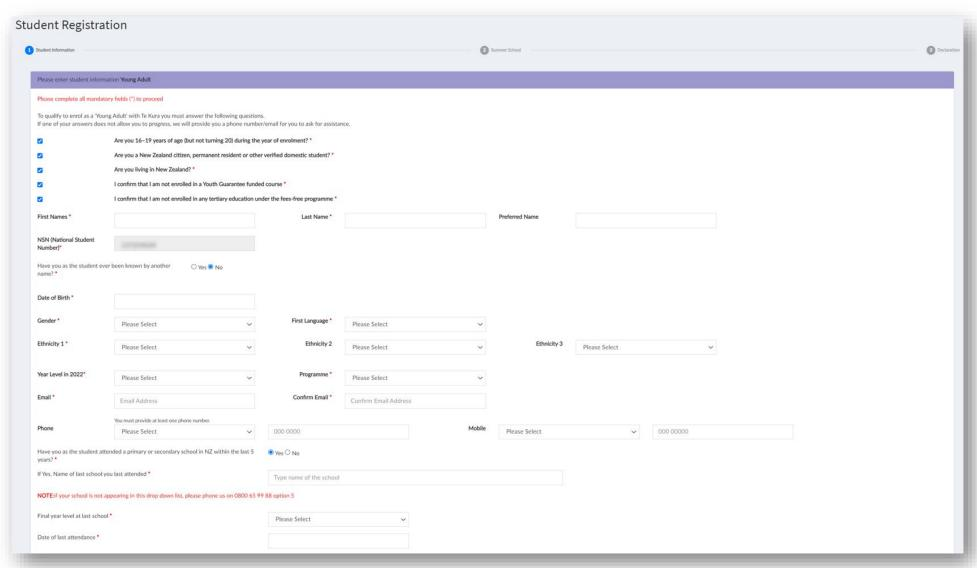


20.10.2021 Page 4 | 9



7. Fill out all mandatory fields marked with '*' (an asterisk) and click on the 'Next' button. (For Young Adult and Dual students only)

Young Adult SMS Online Registration form



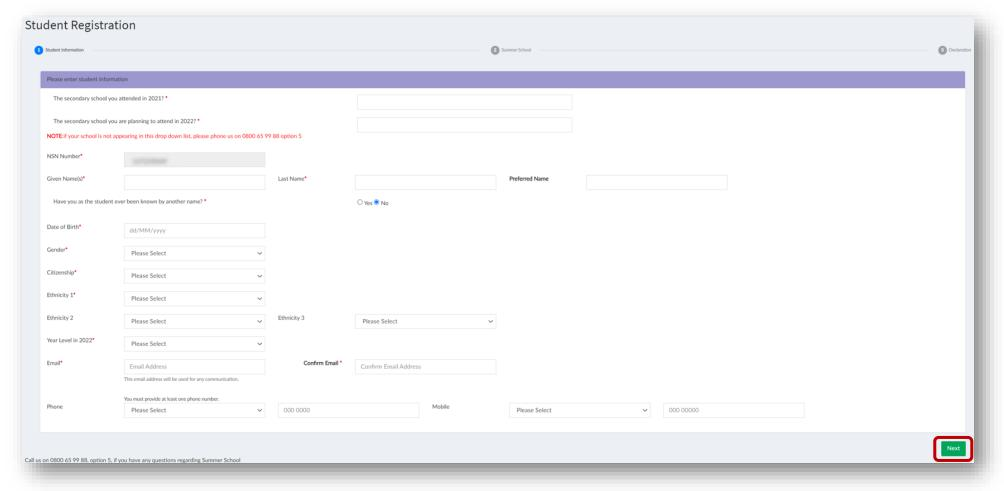


you are not a New Zealand cit	tizen, you may need to provide documents which give you eligib	sility to enrol		
	elating to eligibility please follow this link	mity to enior.		
Supporting Document	Please Select	✓ Attach File	Choose File No file chosen	Ren
OTE:Accepted types are: .pdf,	.doc, .docx, .jpeg, .jpg, .png, .bmp, .tiff			
Add Another Document				
esidential Address				
treet Number and Name				
lat, Unit Number				
uburb/RD Number *				
own or City *				
ostal Code •				
Postal address (if different), p	please tick here			
ostal Address				
reet Number and Name				
at, Unit Number				
uburb/RD Number				
wn or City				
ostal Code				

20.10.2021 Page 6|9



Dual Student SMS Online Registration form

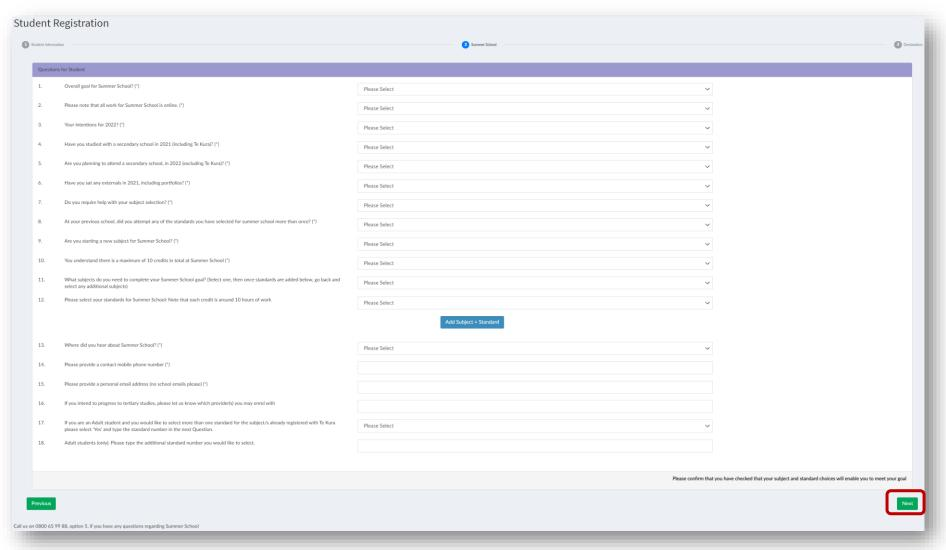


20.10.2021 Page 7|9



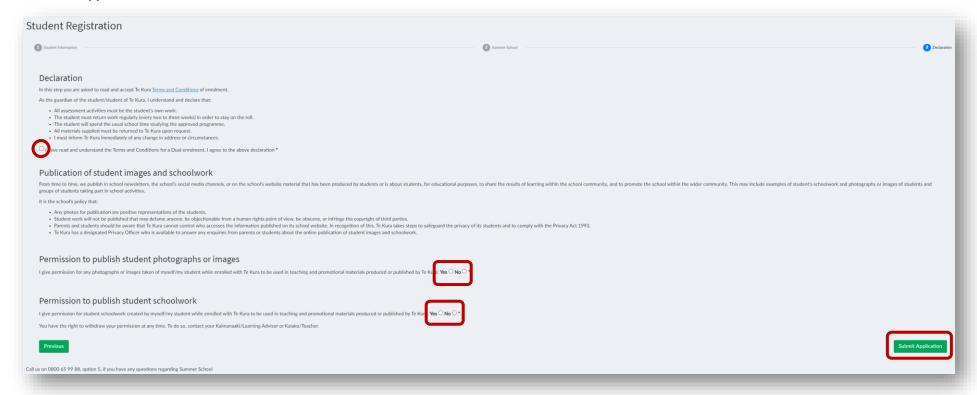
8. Answer all mandatory questions, select Subject/s and Standard/s and click on the 'Next' button to proceed

Summer School Questionnaire

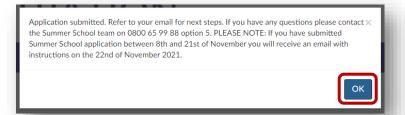




9. To complete online Summer School registration, tick all mandatory check-boxes on the 'Declaration / Te Kura Terms and Conditions' page and click on the 'Submit Application' button



10. The pop-up window and the green message after submission will display next steps information



Application submitted. Refer to your email for next steps. If you have any questions please contact the Summer School team on 0800 65 99 88 option 5. PLEASE NOTE: If you have submitted Summer School application between 8th and 21st of November you will receive an email with instructions on the 22nd of November 2021